

ENDING HOMELESSNESS IN MARYLAND.

TOGETHER.

MAY 2022 BOARD MEETING



Housekeeping

- Attendance/quorum will be taken automatically via Zoom
- This meeting will be recorded and made available to the public
- Board members should join via computer so you can participate in voting
- Public comment will be accepted at the end of the meeting

Welcome & Call to Order

Corae Young, Board Chair



Meeting Agenda

- I. Welcome & Call to Order
- II. Introduction of New Members
- III. Approval of March Board Meeting Minutes
- IV. Committee Reports
- V. CoC Lead Report
- VI. Local Homelessness Coalition Reports
- VII. State Agency Updates
- VIII. Future Board Meeting Agenda Items
- IX. Public Comment
- X. Adjournment

Welcome New Members


New Members

- Southern MD: Anna Wood
- Garrett County LHC: April Sisler
- Garrett County LHC: Fred Polce

March Meeting Minutes



Vote to Approve Meeting Minutes



Are there any amendments or changes to the March 2022 Board Meeting Minutes?

- **I.** First Motion to Take Vote
- 2. Second Motion to Take Vote

Vote to approve the meeting minutes using the poll on your screen.

Committee Reports



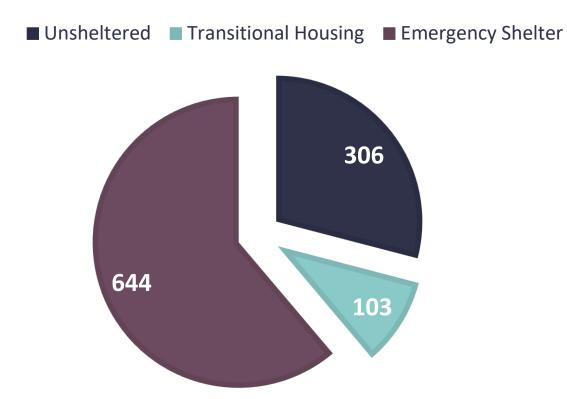
Executive Committee

Maryland Interagency Council on Homelessness

- Brian Wainwright, Harford County, serves on ICH Board in an Advocate role
- Will relay pertinent information and opportunities from ICH to BoS Board as it becomes available
- Can provide feedback to ICH on behalf of the BoS

HMIS Committee

- HMIS Committee Membership: Sara Weimer (Meeting Ground) is new LHC contact for Cecil Co, and Ryan Davis (Cumberland YMCA) is new LHC contact for Allegany Co
- Monthly Performance Reports & Dashboards: MPRs and Dashboards will be updated very soon to include missing projects
- FY21 HUD Longitudinal System Analysis (LSA) & Stella: HUD has "Stellavised" the data, and will be reviewing with HMIS
 Committee
- Youth REACH: In process to produce annual Youth data to University of MD
- HMIS User Licenses: LHCs must complete user license request forms by 5/20 (new deadline due to budgeting needs)
- Updates Needed: Team HMIS will be reaching out to each LHC to review Provider Admin, Assessments (including SSVF), Picklists, Reporting Groups, Inactive Providers and Monthly Performance Reports review



BoS Total:
1,053
people experiencing
homelessness on
January 26, 2022

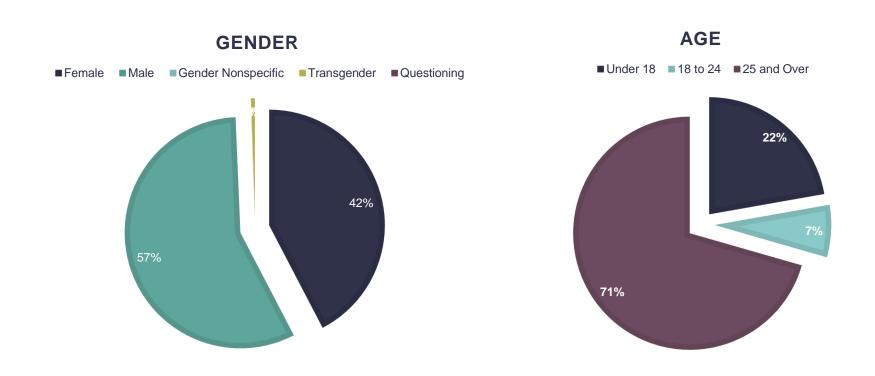
Veterans 73


Families 111

Unaccompanied Youth 48

Parenting Youth 8

Chronically Homeless 215

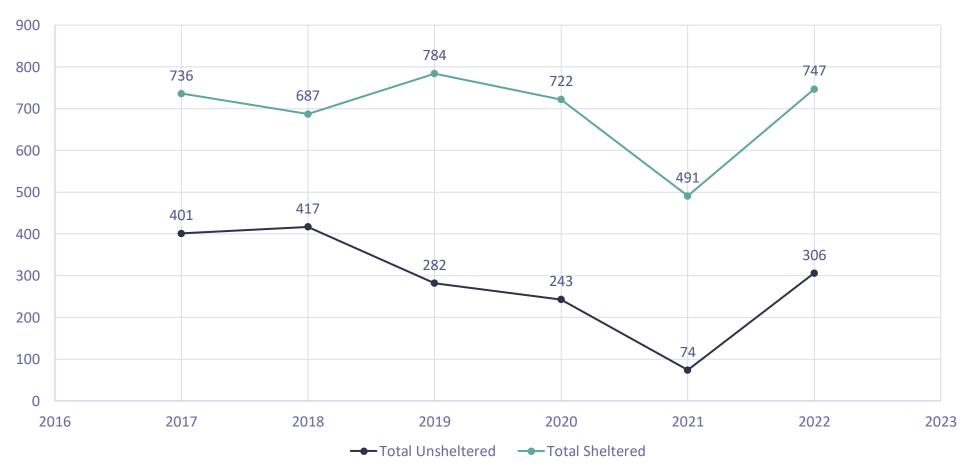


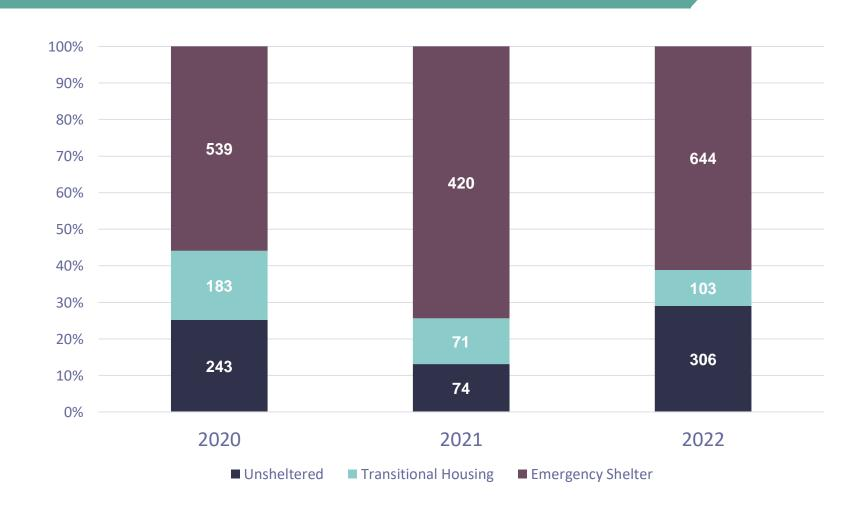


LHC PIT BREAKOUT



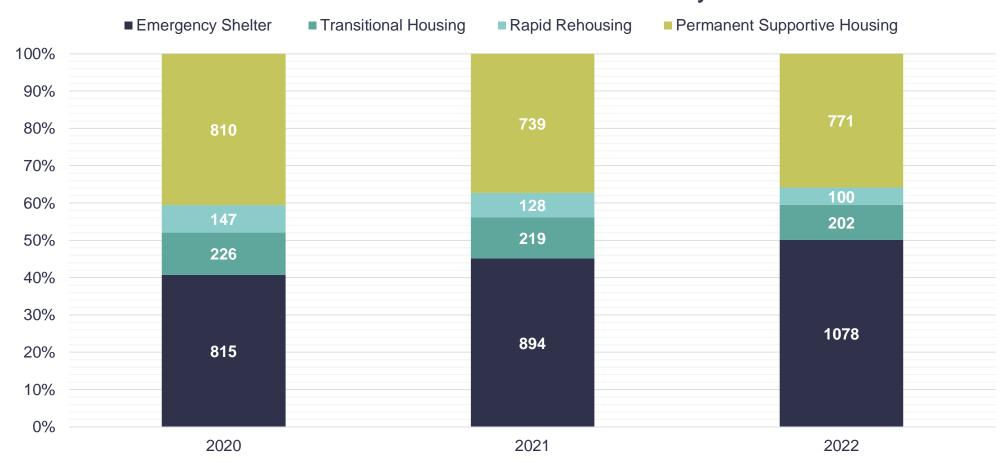






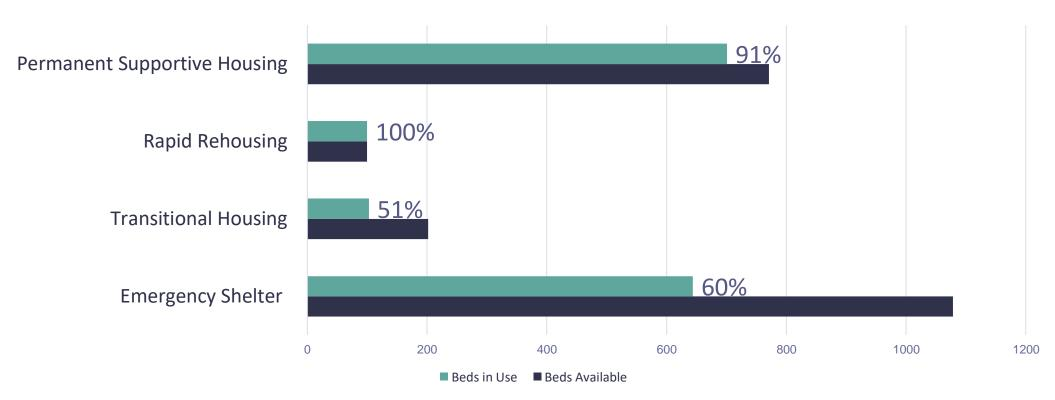
2022 Housing Inventory Count

Balance of State Bed Inventory



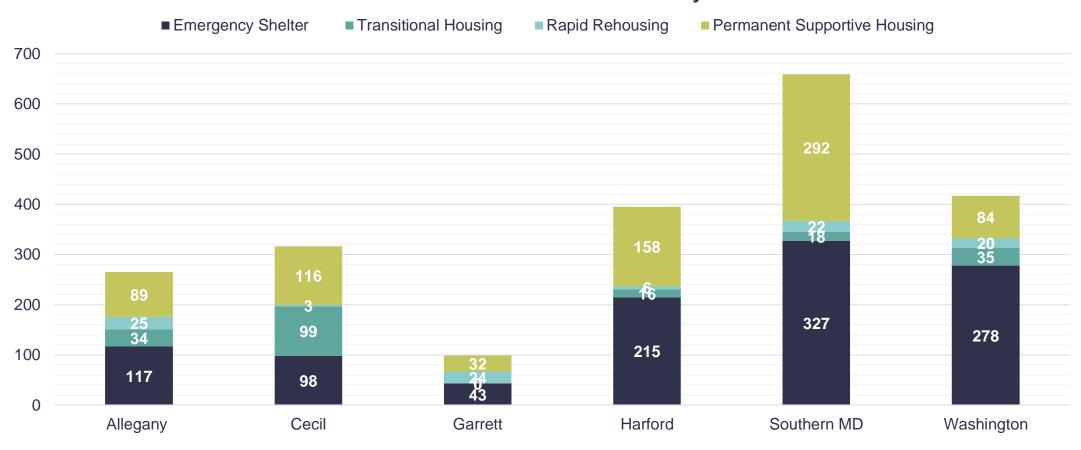
2022 Housing Inventory Count





2022 Housing Inventory Count

2022 LHC Bed Inventory



Coordinated Entry Committee

No updates this month

CoC Lead Agency Report

DHCD



Scoring Category	Points Available	MD-514	
CoC Coordination & Engagement	74.5	60.5	81.2%
Addressing COVID-19 in the CoC's Geographic Area	21.5	21	97.7%
Project Capacity, Review & Ranking	30	27	90.0%
HMIS	11	9.5	86.4%
PIT Count	3	3	100.0%
System Performance	23	15.5	67.4%
Coordination with Housing and Healthcare Bonus Points	10	NA	NA
Merge Bonus	15	15	100%
Total CoC Application Score	173	151.5	87.6%

Overall CoC Scores		
Highest	168.25	
Lowest	60.25	
Median	143	
Weighted Mean	155.5	

Scoring Category	FY21 Percent	FY19 Percent	Change in Score
CoC Coordination & Engagement	81.2%	64.9%	16.4%
Addressing COVID-19 in the CoC's Geographic Area	97.7%	NA	NA
Project Capacity, Review & Ranking	90.0%	62.8%	27.2%
HMIS	86.4%	82.2%	4.1%
PIT Count	100.0%	66.7%	33.3%
System Performance	67.4%	65.7%	1.7%
Total CoC Application Score	87.6%	66.5%	21.1%

High Priority Questions	Points Available	CoC Score Received	
1C-9. Housing First	10	10	100%
1C-10. Street Outreach	3	3	100%
1C-12. Rapid Rehousing Inventory	10	0	0%
1C-15. Promoting Racial Equity	7	7	100%
1D-1.Addressing COVID in the CoC	21.5	21	98%
1E-2. Project Review, Ranking & Selection	22	20	91%
2A-5. HMIS Bed Coverage	6	5.5	92%
2A-6. LSA Submission	2	2	100%
2C-1. Reduction in First Time Homeless	3	2	67%
2C-2. Length of Time Homeless	6	0	0%
2C-3. Exits to Permanent Housing	5	4.5	90%
2C-4. Returns to Homelessness	4	4	100%
2C-5. Increasing Income	4	4	100%

NOFA Language	Points Available	MD-514 DV Bonus Score	
CoC Score. Up to 25 points in direct proportion to the score			
received on the CoC Application	50	40.29	81%
Need for the Project. Up to 25 points based on the extent the			
CoC quantifies the need for the project in its portfolio, the			
extent of the need, and how the project will fill that gap.	25	20	80%
Quality of the Project Applicant. Up to 50 points based on the			
previous performance of the applicant in serving survivors of			
domestic violence, dating violence, or stalking, and their ability			
to house survivors and meet safety outcomes. Additionally, to			
be eligible to receive a PHRRH or Joint TH and PH-RRH project,			
the CoC must demonstrate that the applicant will use trauma-			
informed, victim-centered approaches.	25	13.5	54%
Total Score	100	73.79	74%

Overall CoC Scores		
Highest	94.05	
Lowest	33.91	
Median	77.4	

FFY2022 CoC NOFA

- Project Ranking
- Project Reallocation
- Renewal Project Scoring

Vote to Approve FY2022 CoC NOFA Policy



Are there any amendments or changes to the FY2022 CoC NOFA Policies?

- L. First Motion to Take Vote
- 2. Second Motion to Take Vote

Vote to approve using the poll on your screen.

Lived Experience Stipend Policy

STIPEND POLICY

Vote to Approve Lived Experience Stipend Policy



Are there any amendments or changes to the Lived Experience Stipend Policy?

- 1. First Motion to Take Vote
- 2. Second Motion to Take Vote

Vote to approve using the poll on your screen.

System Performance Dashboard

- **Timeline** Produced quarterly, provided at CoC Board meetings and on BoS website. First dashboard will include data back to 7/1/2021.
- Audience/Messaging Plain language, easy to understand for public, elected officials, funders, advocates, etc
- Scope Primarily focused on HUD System Performance Measures will expand over time to include equity and more advanced performance metrics
- Level of Detail Metrics include both BoS-wide data and broken out by LHC (we will explore doing county-level for Southern MD)
- **Trends** Shows performance measures over time ex: are things getting better or worse?, identifying seasonal/annual trends

SPM Dashboard Contents

Who Experiences Homelessness

- Demographic data for clients in outreach, shelter, transitional housing broken out by race, gender, ethnicity, household type Annual and PIT numbers
- Prior living situation

Reducing Homelessness

- First time homelessness/prevention
 Length of time in outreach, shelter, transitional housing
- Exits from shelter, transitional to permanent housing
 Number of shelter, transitional housing beds
- Shelter, transitional utilization rates

Increasing Housing Stability

- Permanent housing retention/exit to other permanent housing
- Returns to homeless system from permanent housing
- Number of permanent housing units/enrollments/vouchers
- PSH/RRH utilization rates
- Increasing income/benefits

Local Homeless Coalition Reports



LHC Reports

Topics

- General Homelessness Efforts
- New Partnerships/Collaborations
- Where is help/collaboration/support needed

LHC

- Allegany
- Cecil
- Garrett
- Harford
- Southern MD
- Washington

State Agency Updates



Future Agenda Items



Public Comment



Adjournment

