

### ENDING HOMELESSNESS IN MARYLAND.

## **TOGETHER.**

May 2024 Maryland BoS CoC BOARD MEETING



MARYLAND BALANCE OF STATE CONTINUUM OF CARE

#### Housekeeping

- Attendance/quorum will be taken automatically via Zoom
- This meeting will be recorded and made available to the public
- Board members should join via computer so you can participate in voting
- Public comment will be accepted at the end of the meeting


# Welcome & Call to Order

## **Meeting Agenda**

- I. Welcome & Call to Order
- II. Approval of Board Meeting Minutes
- III. Committee Reports
- IV. CoC Lead Report
- V. Local Homelessness Coalition Reports
- VI. State Agency Updates
- VII. Future Board Meeting Agenda Items
- VIII. Public Comment
- IX. Adjournment

# **Meeting Minutes**

#### **Vote to Approve Meeting Minutes**



Are there any amendments or changes to the March 2024 Board Meeting Minutes?

- 1. First Motion to Take Vote
- 2. Second Motion to Take Vote

Vote to approve using the poll on your screen.

# **Executive Committee**

#### **New CoC Board Member!**

## **Charmeda McCready**

**Director of Housing Policy and Programs** 

**Department of Disabilities** 

### **HSP Ad-Hoc Committee**

#### The BoS will work to convene the Committee after the SFY2025 HSP process complete!

CoC Board approved an ad-hoc committee to develop tools, guidance and processes for LHCs to use for HSP funding application process.

- The committee will meet twice to review, edit and approve proposed tools
- The committee will present recommendations and tools to the board for approval/adoption
- Committee membership will require at least one member from each Local Lead Agency

#### Examples of possible work items:

- Develop guidelines for local LHC committees in overseeing the project selection process
- Develop shared communication standards for grantees/subgrantees
- Develop sample scoring tools LHCs could use to evaluate program design and performance
- Develop written standards for HSP

# **HMIS Committee**



## **HMIS Committee**

#### Welcome ICA Team!

- Brandy Yant
- Jessica Jones
- John Starts May 28th

#### ICA conducting HMIS System Analysis through June 30<sup>th</sup>

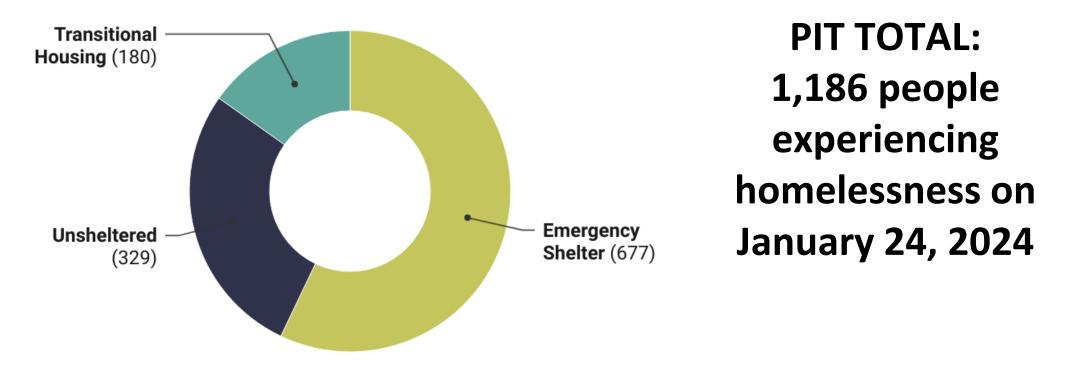
• Will provide system recommendations / upgrades upon completion

#### ICA will take over as the full time HMIS System Administrators July 1<sup>st</sup>

- End users will be notified of changes throughout June
- Anticipate all end users will go through HMIS refresher trainings over the summer
- System settings, workflow, policies and procedures will be updated and reviewed with HMIS Committee

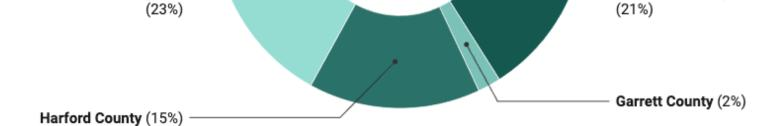
#### All Users should continue to submit support requests via the <u>BoS Help</u> <u>Desk</u>

#### 2024 MD BoS PIT Count



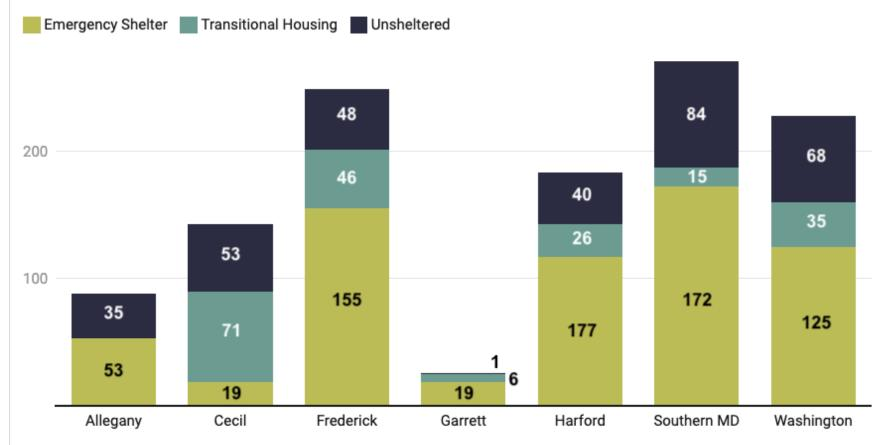
# **PIT Results** LHC Point In Time Breakout Allegany County (8%) Washington County (19%) Cecil County (12%)

Southern Maryland



Frederick County

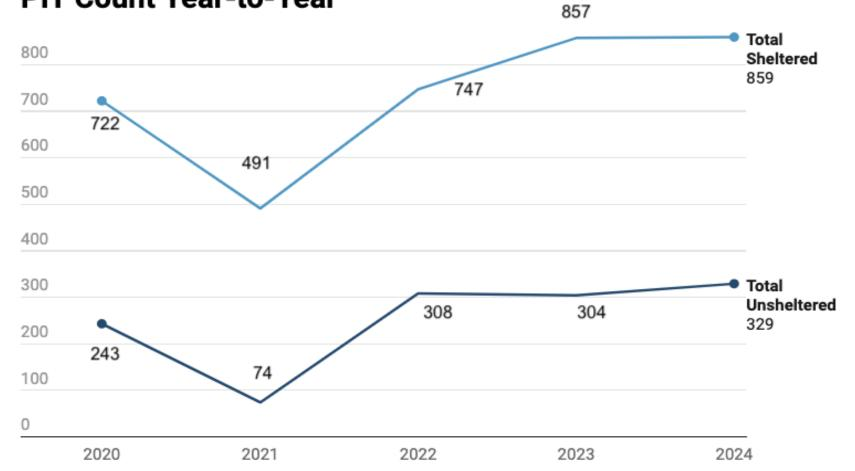
#### LHC Point In Time Breakout



#### 2024 BoS PIT Subpopulation Breakout

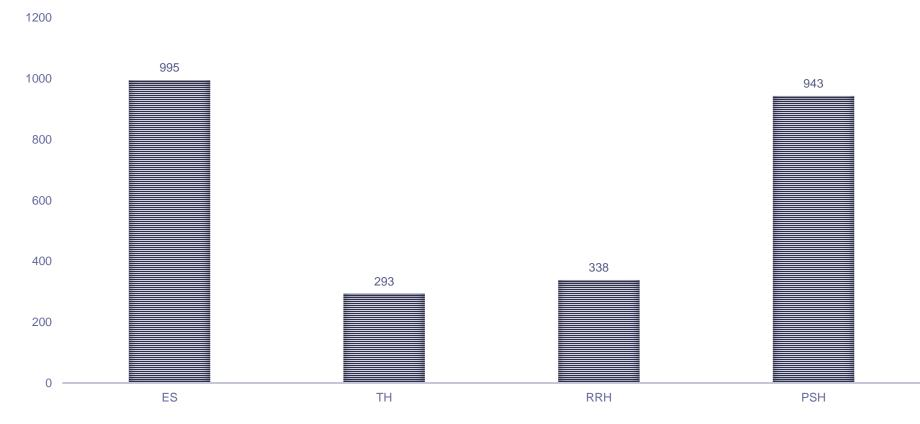
116	Families
36	Unaccompanied Youth Households
11	Parenting Youth Households
84	Veterans
216	Chonically Homeless

**PIT Count Year-to-Year** 

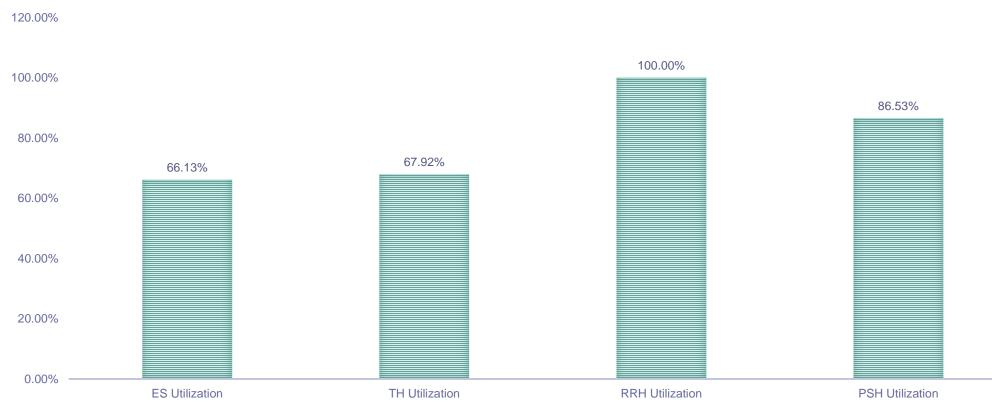


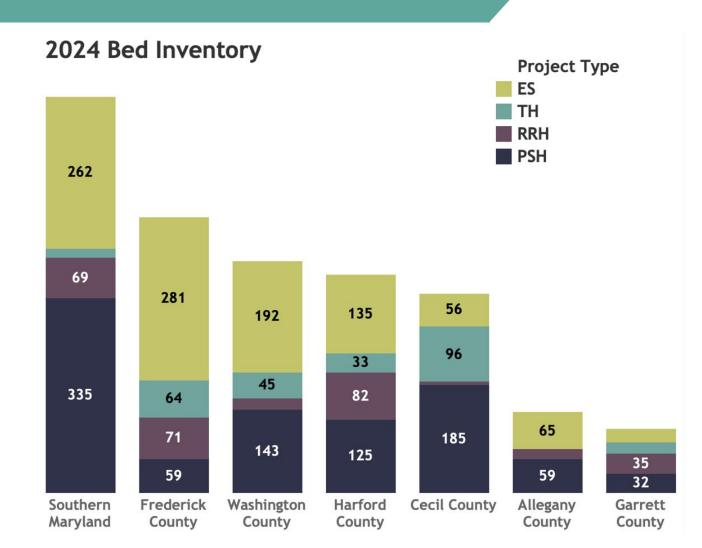
16

#### **2024 HOUSING INVENTORY COUNT TOTAL BEDS**



#### HOUSING INVENTORY COUNT BEDS UTILIZATION

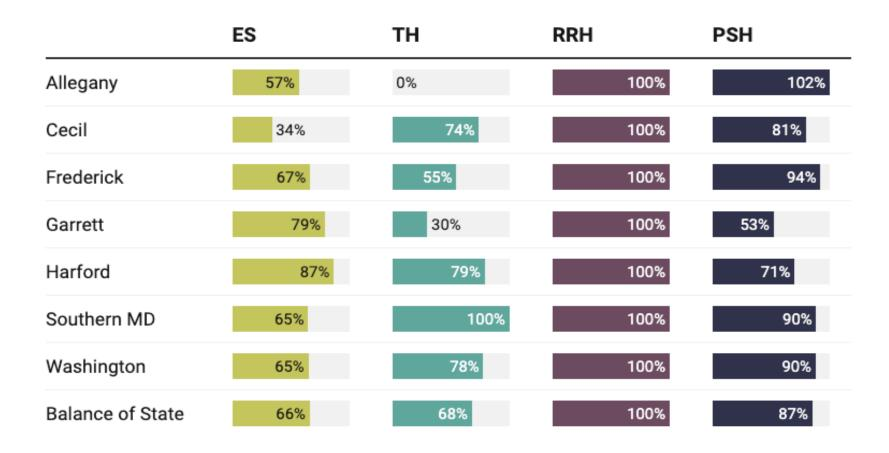




#### **LHC Bed Utilization**

ES Utilization TH Utilization RRH Utilization PSH Utilization								
Allegany	57%		100%		102%			
Cecil	34%	74%		100%		81%		
Frederick	67%		55%	100%		94%		
Garrett	79%		30%	100%		53%		
Harford	87%		79	%	100%		71%	
Southern MD	65%		100%		100%		90%	
Washington	65%		78%		100%		90%	

#### **Bed Utilization By Project Type & LHC**



### **System Performance Measures**



**Measure 1:** Length of Time Persons Remain Homeless

**Desired Outcome:** Reduction in the average and median length of time persons remain homeless

### **LHC System Performance Measures**

#### LHC Length of Time Persons Remain Homeless

Measure 1	Average Length of Time Homeless in Days
Allegany	0
Cecil	152
Frederick	90
Garrett	112
Harford	80
Southern MD	120
Washington	78
BoS Total	109

# **SPM 1 Length of Time Homeless**


AVERAGE LOT Homeless									
	FY20	FY21	FY22	FY23	Chan	ge			
Persons in ES	100	99	84	89	+5 Days	+6%			
Persons in ES and TH	142	140	106	109	+3 Days	+3%			

MEDIAN LOT Homeless									
	FY20	FY21	FY22	FY23	Cha	inge			
Persons in ES	66	58	43	57	+14 Days	+33%			
Persons in ES and TH	80	68	53	69	+16 Days	+30%			

### **System Performance Measures**

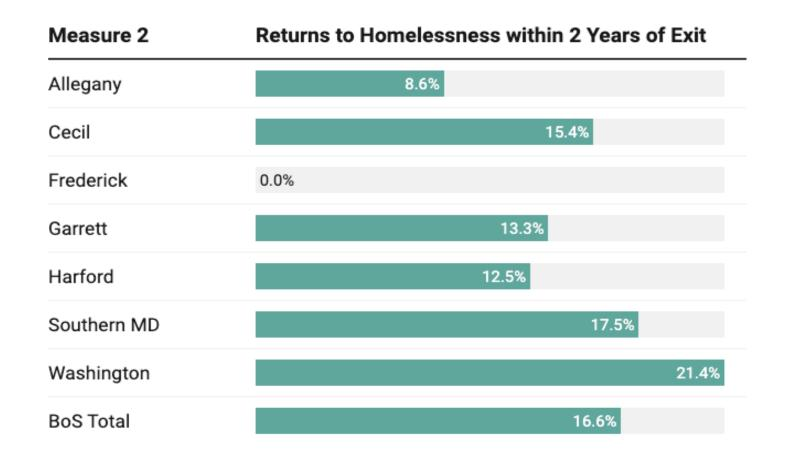
Measure 2: The Extent to which Persons who Exit Homelessness to a Permanent Housing Destination Return to Homelessness

**Desired Outcome:** Reduction in the percent of persons who return to homelessness



### **System Performance Measures**

#### **Returns to Homelessness**



### **SPM 2** Returns to Homelessness

Total # of Persons who Exited to a Permanent Housing Destination (2 Years		Homeles Less than	rns to ssness in 6 Months(0 days)	Homelessr to 12 Mor	rns to ness from 6 nths(181 - days)	Homeless 13 to 24 N	rns to ness from lonths(366 days)	Number of 2 Ye	
Destina	Prior)	# of Returns	% of Returns	# of Returns	% of Returns	# of Returns	% of Returns	# of Returns	% of Returns
FY20	702	16	2%	14	2%	51	7%	81	12%
FY21	1057	44	4%	37	4%	40	4%	121	11%
FY22	788	79	10%	31	4%	43	5%	153	19%
FY23	625	36	5.76%	25	4%	43	6.88%	104	16.64%
C	Change -4.24%		24%	-0%		+1.88		-2.36%	

### **System Performance Measures**

Measure 4: Employment and Income Growth for Homeless Persons in CoC Program-funded Projects

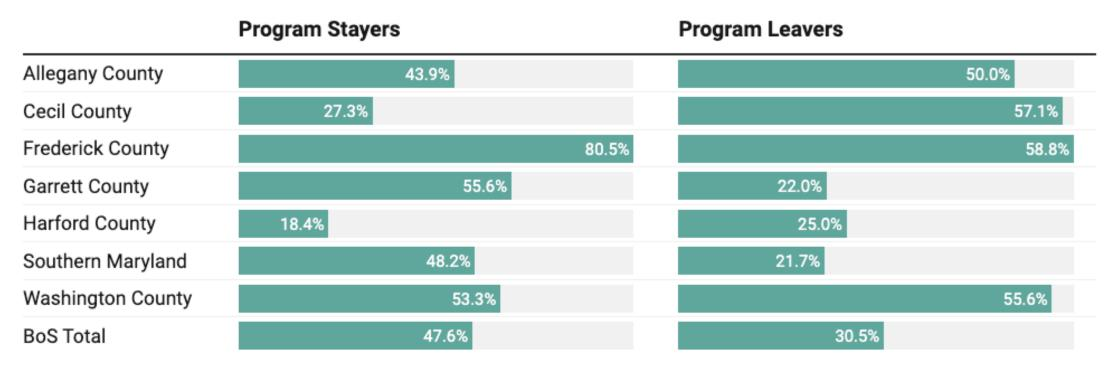
**Desired Outcome:** Increase in the percent of adults who gain or increase employment or nonemployment cash income over time



## LHC System Performance Measures

#### 2023 Income Growth for Homeless Persons in CoC Funded Projects

Increase in Total Income:



## SPM 4 Change in Earned Income

Change in total income for adult system stayers									
FY20 FY21 FY22 FY23 Change									
Number of adult stayers	5	28	356	330					
Number of adults with increased total income	1	8	145	157					
Percentage of adults who increased total income	20%	29%	41%	47.58%	+6.58				

Change in total income for adult system leavers									
	FY20	FY21	FY22	FY23	Change				
Number of adult leavers	78	69	153	298					
Number of adults who exited with increased total income	16	9	54	91					
Percentage of adults who increased total income	21%	13%	35%	30.54%	-4.46%				

11

\$

### **System Performance Measures**

**Measure 7a:** Successful Placement from Street Outreach

**Desired Outcome:** Increase in the percent of persons who exit to an emergency shelter, transitional housing, or permanent housing destination

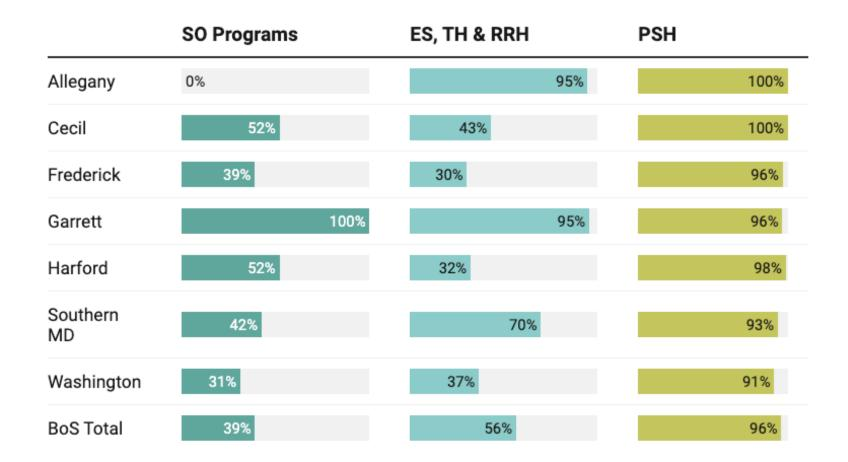
**Measure 7b:** Successful Placement in or Retention of Permanent Housing

**Desired Outcome:** Increase in the percent of persons who exit to or remain in permanent housing



### **LHC System Performance Measures**

#### Measures 7.1, 7.2 & 7.3: Successful Exits by Program Type





# SPM 7 Exits to / Retention of PH

Street Outreach								
	FY20	FY21	FY22	FY23	Change			
Total Exits	8	160	610	359				
Exits to temporary destination	2	18	118	65				
Exits to permanent housing destinations	6	59	110	75				
% Successful exits	100%	48%	37%	39%	+2%			

Emergency Shelter, Transitional Housing, Rapid Rehousing							
	FY20	FY21	FY22	FY23	Change		
Total Exits	524	716	1786	2481			
Exits to permanent housing destinations	276	394	828	1401			
% Successful exits	53%	55%	46%	56.47%	+10.47%		

Permanent Supportive Housing							
	FY20	FY21	FY22	FY23	Change		
Total Exits	44	80	500	450			
Exits / Retention permanent housing	39	74	477	430			
% Successful exits/retention	89%	93%	95%	95.56%	+.56%		

# **Coordinated Entry Committee**

## **Coordinated Entry Committee**

#### System Launch

- Southern MD trained on April 2, 2024
  - Planning for next steps
- Frederick LHC training on hold

#### System Launch: Phase 2!

- BoS staff working to develop Phase 2 of the Coordinated Entry System Launch targeted to begin in late Summer 2024
  - Focus on reducing the system "in-flow" and coordinating the front door to services
  - Implement data metrics, performance evaluation and system monitoring

#### **REMINDER!**

• Send any CE questions to Tiffany Little until Becky returns from leave!

# MD Interagency Council on Homelessness

### **MD ICH Updates**

The June meeting has been rescheduled for June 28<sup>th</sup> from 1:00 – 3:00

#### Meeting Call In Link:

Google Meet: <u>https://meet.google.com/ipw-fqxm-jdo</u> Call-in: (US) +1 484-816-4365 PIN: 815 616 648#

## **CoC Lead Agency Report**

## **BoS Updates**

#### **Upcoming Funding Opportunities**

- Youth Homeless Demonstration Project (YHDP)
  - HUD typically publishes in April / May
  - BoS intends to submit application
- CoC Funding Competition (NOFA)
  - HUD typically publishes in June/July
  - BoS preparing all upcoming competition related policies/procedures for Board approval

## **BoS Updates**

#### **CoC Coalition Building: Racial & Social Equity Workshop**

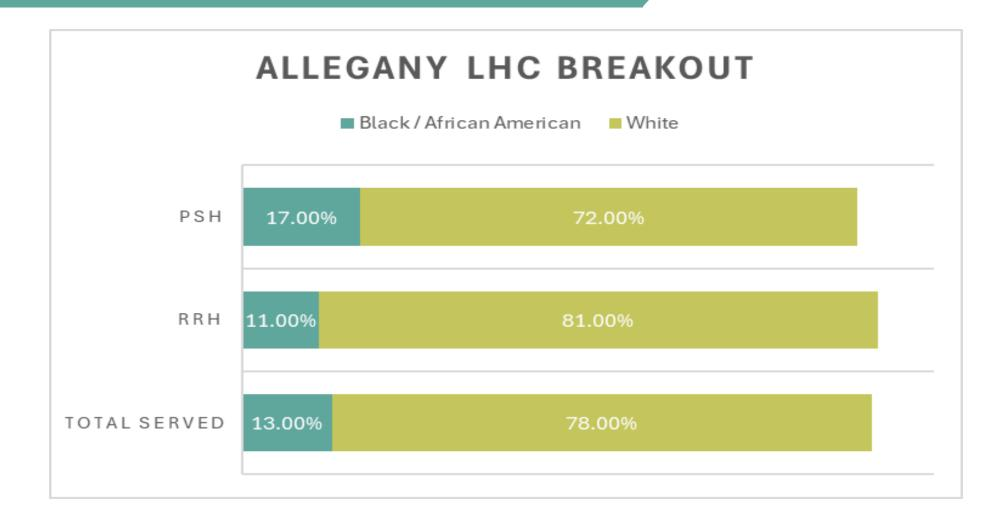
- 12 Week Series
- 4 CoC Representatives Participating
- Purpose is to assist CoCs to develop and implement any efforts with thoughtful consideration; one on one technical assistance; peer sharing opportunities and guided toolkits

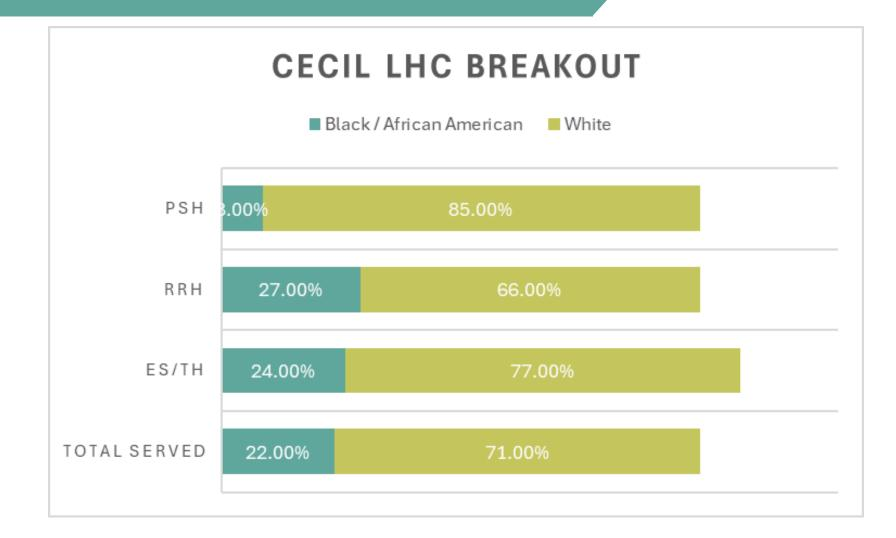
#### Demographics Served by Project Type (Percentages)

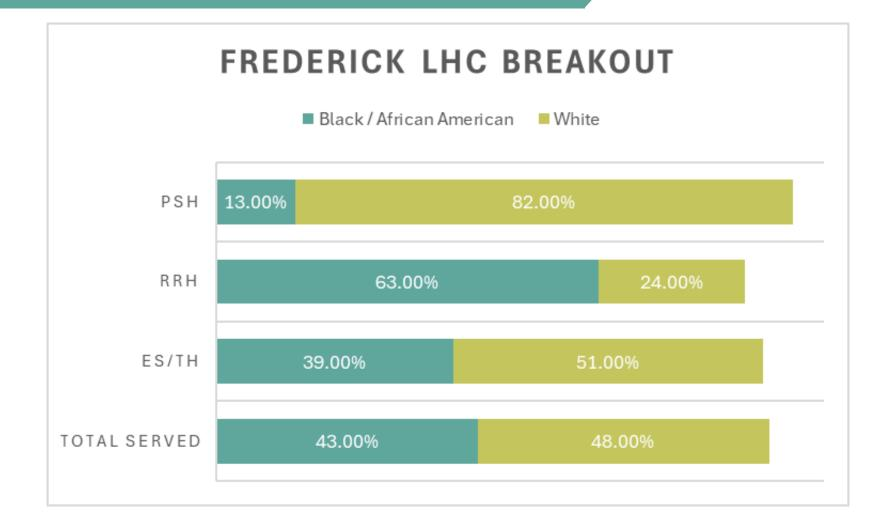
 Black
 Hispanic/Latina/o
 Multiple Races
 White

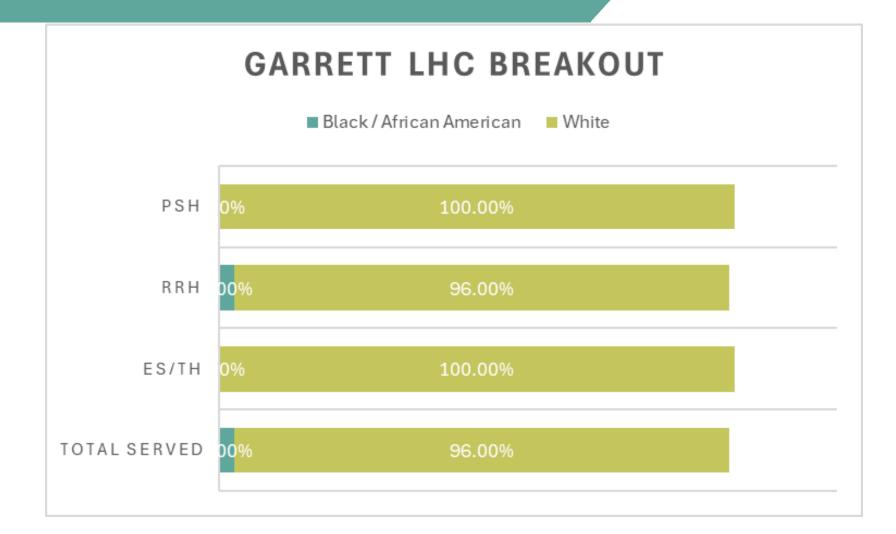
 ES/SH & TH
 1.979
 45%
 6%
 50%

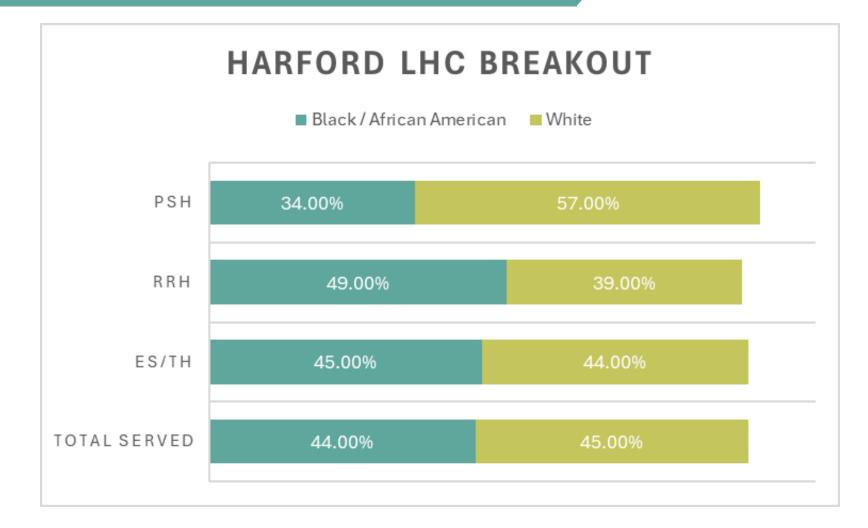
E3/30 & 10	1,979	45%		
RRH	1,554	39%		56%
PSH	484	32%	6%	62%

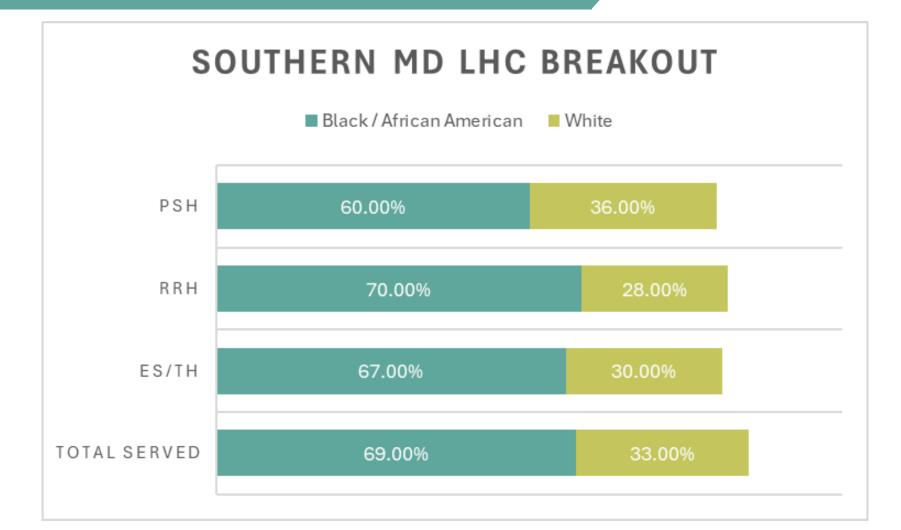


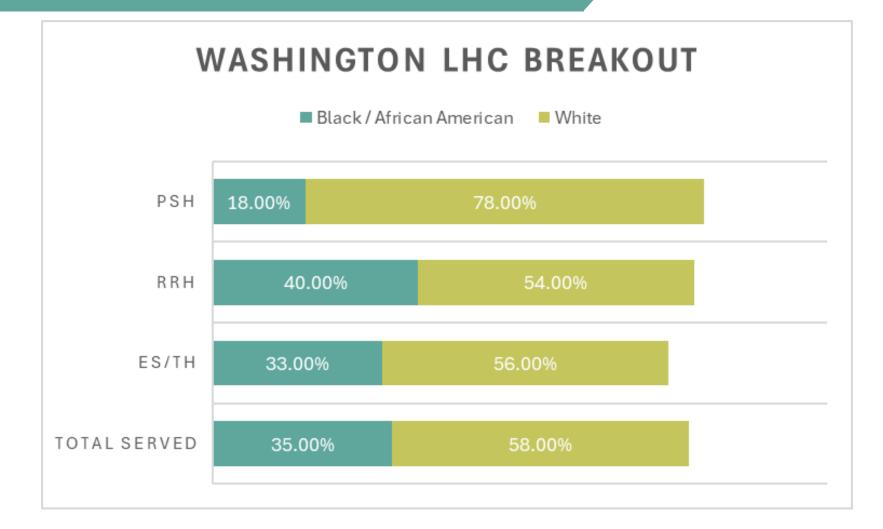




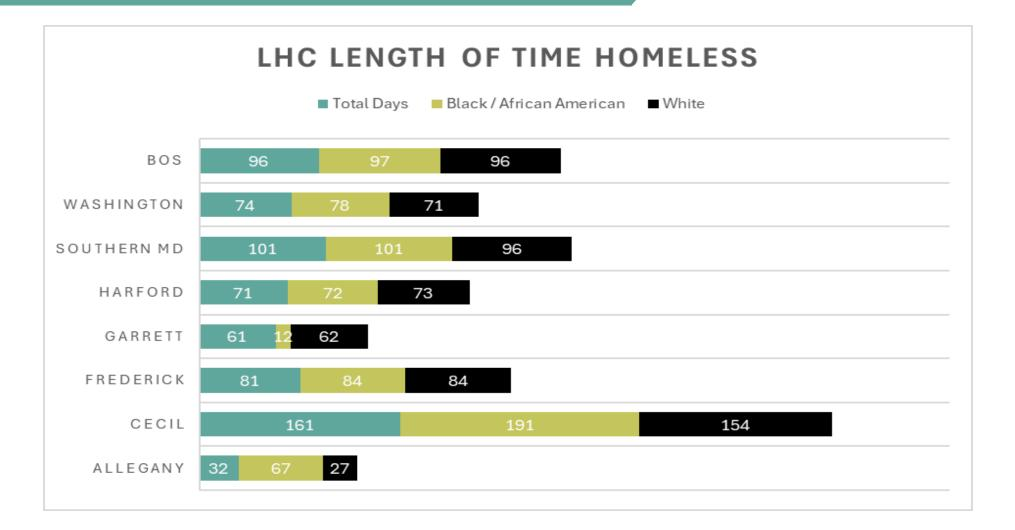








### LHC: Length of Time Homeless



#### LHC: Exits to Permanent Housing



50

#### LHC Returns to Homelessness



## **BoS Equity Discussion**

#### **Discussion & Next Steps**

- Uncomfortable Conversations
- Local Impact / Considerations
- Training Opportunities
- Data Deep Dive

## **Legislative Updates**

#### SFY2026 Annual Legislative Prep Calendar

May - June

- Idea generations process
  - Send ideas, needs, gaps in state policy or budget
  - DHCD solicits informal input from advocates and community partners on hot button issues

#### July - September

• DHCD vets and finalizes an internal legislative wishlist/plan for submission to Governor's Office

#### **October - December**

- Governor's Office reviews/approves legislative agenda
- Decisions made on which bills will be led by Governor's Office, DHCD, or via Private Sponsor
- DHCD starts coordinating with advocates and community partners on talking points, lining up testimony for bill hearings, and bill schedules

#### **BoS Advocacy Committee**

- Expected to convene later in the year
- Can start sooner to address Calendar above

## Local Homeless Coalition Reports



#### **LHC Reports**

#### **General Topics**

- General Updates
- Where is help/collaboration/ support needed
- Peer & Resource Sharing

#### LHC

- Allegany
- Cecil
- Frederick
- Garrett
- Harford
- Southern MD
- Washington

# State Agency Updates



#### **Agency Reports**

#### Agency

- Maryland Department of Disabilities
- Maryland Department of Education
- Maryland Department of Health
- Maryland Department of Veterans Affairs
- Maryland Department of Housing and Community Development
- Maryland Department of Human Services
- Maryland Department of Labor

# Future Agenda Items



#### Future Agenda Items

**Requested Items** 

# Public Comment



# Adjournment



### **Advocacy Committee**

#### **Overview SLIDE NOT COMPLETE – WHEN DO WE WANT TO REVISIT**

This sub-committee will actively engage with elected officials and policy makers to advocate regarding pending legislation and regulatory matters related to homeless and housing services.

The committee plans to influence policy and ensure they meet the needs of those that are served.

The committee also will propose legislation that will support both the short- and long-term needs of its households, based upon grassroots efforts.

The sub-committee will monitor, review, evaluate and recommend improvements to legislative and regulatory practices.